Student Achievement Measure Report

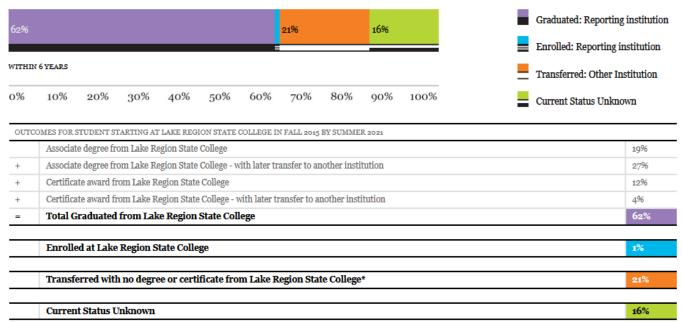
Fall 2015 Cohort

Submitted by Brandi Nelson

SAM Results

First-time-at-Institution, All students

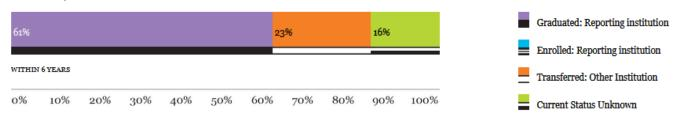
LRSC reported 237 students in this cohort. Of those 237 students, 146 graduated, 3 are still enrolled, 49 transferred with no degree from LRSC, and 39 did not earn a degree nor did they transfer (current status unknown).



^{*} Students who transferred may have subsequently earned a degree or award or be still enrolled; their status is not tracked after their transfer from Lake Region State College.

First-time-at-Institution, Full-time students

LRSC reported 217 students in this cohort. Of those 217 students, 131 graduated, 1 is still enrolled, 49 transferred with no degree from LRSC, and 36 did not earn a degree nor did they transfer (current status unknown).

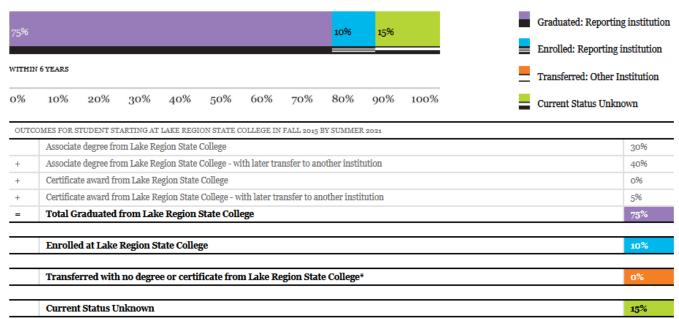


Associate degree from Lake Region State College - with later transfer to another institution	26%
Certificate award from Lake Region State College	13%
Certificate award from Lake Region State College - with later transfer to another institution	496
Total Graduated from Lake Region State College	61%
Enrolled at Lake Region State College	0%

^{*} Students who transferred may have subsequently earned a degree or award or be still enrolled; their status is not tracked after their transfer from Lake Region State College.

First-time-at-Institution, Part-time students

LRSC reported 20 students in this cohort. Of those 20 students, 15 graduated, 2 are still enrolled, 0 transferred with no degree from LRSC, and 3 did not earn a degree nor did they transfer (current status unknown).



^{*} Students who transferred may have subsequently earned a degree or award or be still enrolled; their status is not tracked after their transfer from Lake Region State College.

Year-to-Year Comparison, All students

Cohort	Total Students	Graduated	Enrolled	Transferred	Unknown
Fall 2015	237	62%	1%	21%	16%
Fall 2014	232	65%	1%	22%	12%
Fall 2013	229	62%	1%	17%	20%
Fall 2012	236	51%	0%	29%	20%
Fall 2011	249	58%	1%	24%	17%
Fall 2010	241	52%	0%	23%	25%
Fall 2009	235	55%	0%	26%	19%
Fall 2008	219	52%	1%	36%	11%

